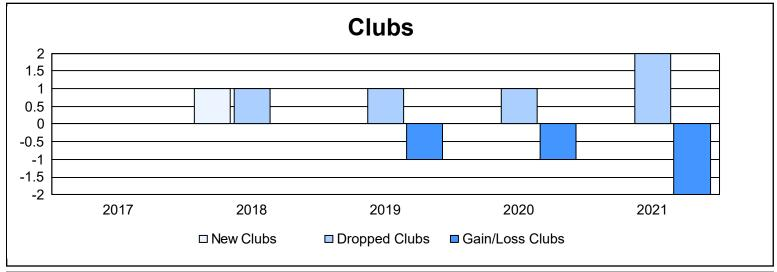
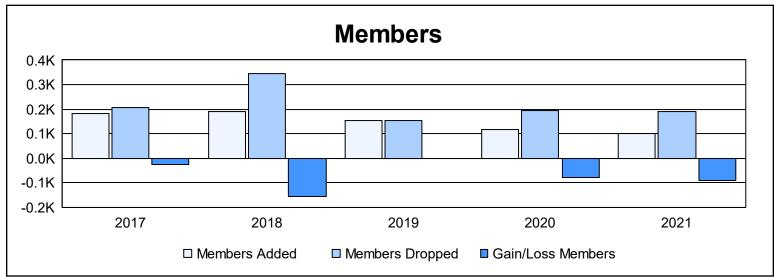
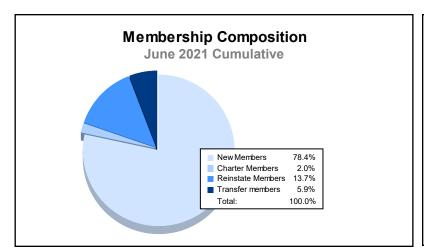
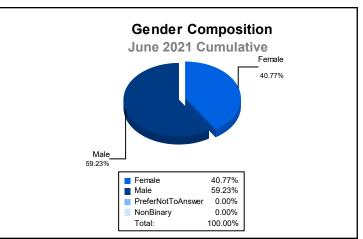
District 19 H As of June 2021 Cumulative

Year	New Clubs	Dropped Clubs	Gain/ Loss Clubs	New Members	Charter Members	Reinstate Members	Transfer Members	Total Member Added	Total Members Dropped	Gain/ Loss Members
2016-2017	0	0	0	151	3	13	17	184	208	-24
2017-2018	1	1	0	121	26	22	20	189	346	-157
2018-2019	0	1	-1	114	8	14	18	154	154	0
2019-2020	0	1	-1	93	0	13	11	117	195	-78
2020-2021	0	2	-2	80	2	14	6	102	191	-89
Average	0	1	-1	112	8	15	14	149	219	-70









MBR0065 Page 2 of 2 5/10/2022 2:54:36AM